

#### **Opinion Poll**

Kitamu House
P.O. Box 987 - 00300
Nairobi Kenya '
Tel: 0713 184 777/ 0722 535 472
Email: info@mizaniafrica.com
Website: www.mizaniafrica.com

# **NANDI COUNTY**

To understand voter preferences in Nandi County,
Mizani Africa conducted an Opinion Survey between
5th Jan, 2022 to 12th Jan, 2022 across 6 Constituences.



**METHODOLOGY** 

Duration 5th January 2022 - 12th January 2022

Sample Size 1,500 Across Nandi County

Sampling

Random Sampling distributed proportionate to population size across 6 Constituencies in Nandi County

**Population** 

Nandi County adults of 18 years & above living in rural & urban areas.

**Data Collection** 

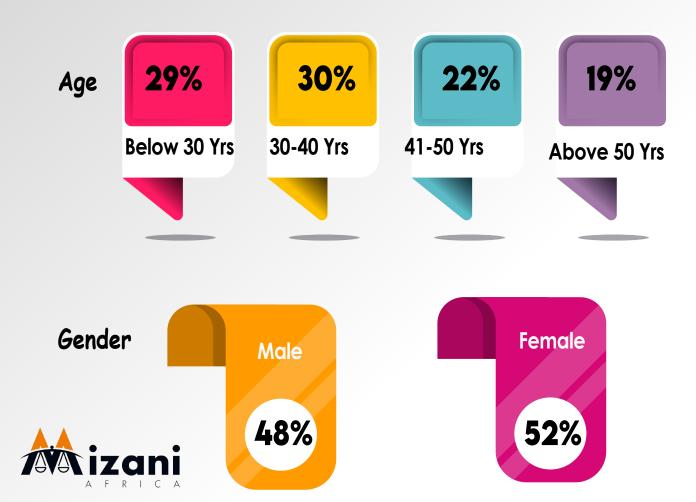
Face-face interviews at the household level

Margin of Error/
Confidence Level

+/- 3 with a confidence level of 95%



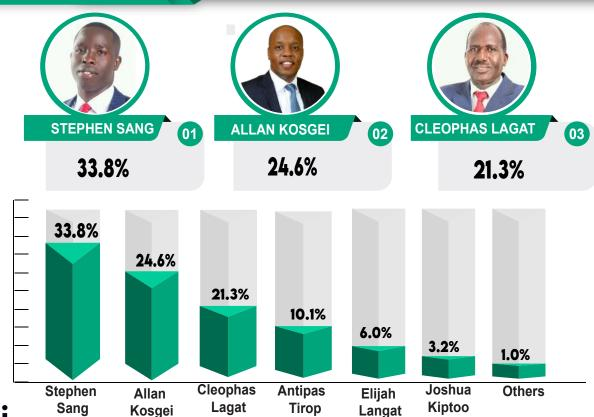
### **DEMOGRAPHIC SPLIT**



## GUBERNATORIAL RACE

#### **Comparative Analysis of Possible Aspirants**

Voters were asked whom they would vote for as their Governor if the election were held today.





# SENATORIAL RACE

#### **Comparative Analysis of Possible Aspirants**

Voters were asked whom they would vote for as their Senator if the election were held today.

02



**ALEX KOSGEI** 

36.2%



SAMSON CHERARGEI

01

30.2%

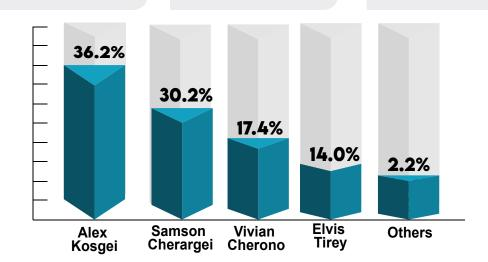


**VIVIAN CHERONO** 

03

17.4%





## WOMEN REP. RACE

#### **Comparative Analysis of Possible Aspirants**

Voters were asked whom they would vote for as their Women Rep. if the election were held today.

02





TECLA CHEBET 33.5%



**CYNTHIA MUGE** 

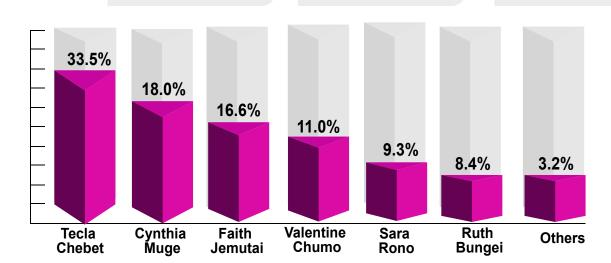


**FAITH JEMUTAI** 

03

18.0%

16.6%



12.4%

#### **Comparative Analysis of Possible Aspirants**

Voters were asked whom they would vote for as their Member of Parliament if the election were held today.

### **MOSOP CONSTITUENCY**



25.7% DAVID TARUS

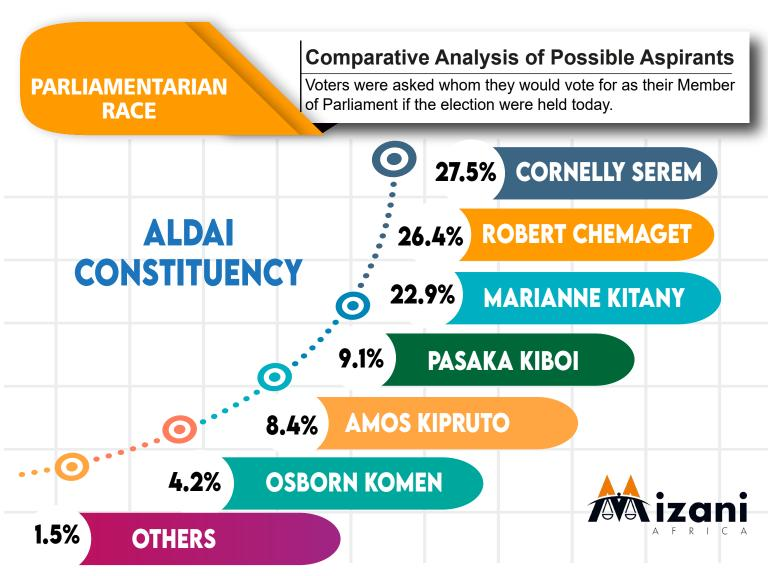
14.7% ABRAHAM KIRWA

STEPHEN BITOK

7.3% KELVIN KIPCHIRCHR

2.4% MIKE KEBOI

2.4% MARIUS ARAP KETER



#### Comparative Analysis of Possible Aspirants

Voters were asked whom they would vote for as their Member of Parliament if the election were held today.

# **CHESUMEI CONSTITUENCY**



41.4% PAUL BIEGO (POLO)

**9.2**%

**OTHERS** 

23.6% WILSON KIPNG'ETICH

15.7% PETER KIPCHUMBA

10.1% SANGA J K

#### **Comparative Analysis of Possible Aspirants**

Voters were asked whom they would vote for as their Member of Parliament if the election were held today.

# **NANDI HILLS CONSTITUENCY**



35.3% ALFRED KETER

9.0%

**KELVIN KETER** 

21.8% GEORGE TARUS

3.1%

**OTHERS** 

19.5% WESLY KOGO

11.3% ROBERT CHEPKWONY

### **Comparative Analysis of Possible Aspirants**

Voters were asked whom they would vote for as their Member of Parliament if the election were held today.

# **TINDERET CONSTITUENCY**



39.5% JULIUS MELLY

9.3%

PETER LELEY

22.2% KEVIN SANG

5.6% BRIAN KIPKEMBOI

13.0% DOMINIQUE KIMUTAI

10.4% SHADRACK MARITIM

#### **Comparative Analysis of Possible Aspirants**

Voters were asked whom they would vote for as their Member of Parliament if the election were held today.

## **EMGWEN CONSTITUENCY**



25.2% ZIPPORAH KERING'

**13.6%** JOSSES KIPTOO KOSGEY

21.6% PAUL ROTICH

5.1% OTHERS

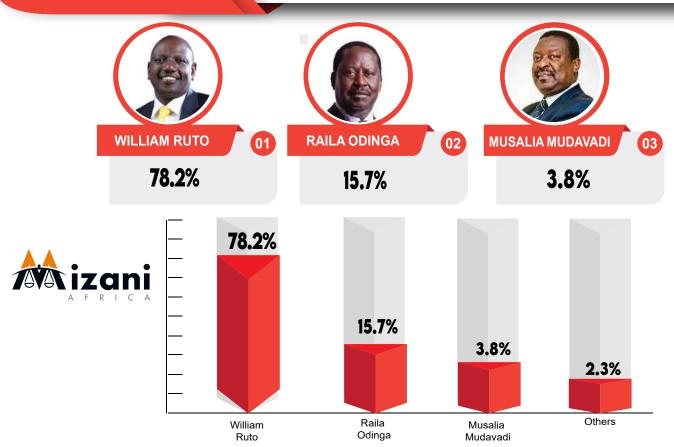
19.4% **JOEL MALEL** 

15.1% MTETEZI KIPCHUMBA

# PRESIDENTIAL RACE

#### **Comparative Analysis of Possible Aspirants**

Who is your most preferred PRESIDENTIAL CANDIDATE in the upcoming General Elections?



# POLITICAL PARTY

Voters were asked which would be their most Preferred Political Party if the election were held today.

